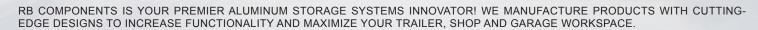


RB COMPONENTS, INC 11560-B SEABOARD CIRCLE . STANTON, CA 90680 PH: 714.893.1088 FX: 714.209.4017 WWW.RBCOMPONENTS.COM





DUTFITTING TRAILERS, SHOPS AND GARAGES C A B I N E T C A T A L D G V D L U M E 1 2



THE RB CABINET LINE OFFERS A UNIQUE, PATENT-PENDING, CONTOURED HANDLE THAT ALLOWS YOU TO EASILY ACCESS ALL OF YOUR STORED ITEMS. OUR STORAGE SYSTEMS ARE CONSTRUCTED WITH DURABLE 6063 EXTRUSIONS FOR SUPERIOR STRENGTH, HIGH-DENSITY POLYETHYLENE PLASTIC END CAPS, AND 5052 POWDER-COATED ALUMINUM PANELS. WE OFFER OVERHEAD, WALL, CLOSETS, AND BASE CABINETS IN A WIDE VARIETY OF SIZES ALONG WITH CUSTOM-TAILORED TOOLBOXES TO INCREASE YOUR STORAGE CAPACITY. WITH MANY STOCK SIZES TO BUILD FROM, WE ARE CONFIDENT THAT YOU WILL BE ABLE TO CUSTOMIZE YOUR WORKSPACE WITH THE HIGHEST QUALITY CABINETS AVAILABLE.

SINCE 1998, RB COMPONENTS HAS CONTINUED TO INNOVATE TOP-OF-THE-LINE PRODUCTS, UNTOUCHED BY OUR COMPETITORS. THE FOUNDATION OF RB COMPONENTS IS OUR SUPERIOR DESIGN, CONSTRUCTION AND FUNCTIONALITY. OUR SUPERIOR DESIGNS ARE ENGINEERED BY A DEVOTED RESEARCH AND DEVELOPMENT STAFF, WHICH WILL BRING YOUR UNIQUE OUTFITTING NEEDS INTO REALITY. WE ARE AVAILABLE TO DISCUSS THE BEST PRODUCTS TO MEET YOUR NEEDS AND OFFER SOLUTIONS TO CUSTOMIZE YOUR TRAILER, SHOP OR GARAGE WORKSPACE.

TRUSTED THROUGHOUT MANY INDUSTRIES, WE MANUFACTURE PRODUCTS FOR NOT ONLY TRAILER MANUFACTURES, BUT HOME BUILDERS, PUBLIC WORKS, RACE TEAMS, DISTRIBUTORS AND MANY OTHER INDUSTRIES AROUND THE WORLD. WITH OVER 5,000 ITEMS IN STOCK, OUR GUARANTEE IS TO ENSURE COMPLETE CUSTOMER SATISFACTION.

THANK YOU FOR CHOOSING RB COMPONENTS YOUR PREMIER ALUMINUM STORAGE SYSTEMS INNOVATOR!

QUALITY PRODUCTS

OUR TOP PRIORITY IS PROVIDING QUALITY PRODUCTS. WHEN QUALITY IS THERE, YOUR CUSTOMERS AND THEIR FRIENDS CONTINUE TO COME TO US FOR ALL THEIR NEEDS. AND OUR LIST OF SATISFIED CUSTOMERS GROWS DAILY.

LARGE INVENTORY OF STOCK ITEMS ON HAND

WITH OVER 5000 ITEMS IN STOCK WE HAVE A 98% SAME DAY SHIPPING RATE WHICH DELIVERS THE PRODUCT TO OUR CUSTOMERS FASTER THAN OUR COMPETITORS.

CUSTOMER SERVICE

OUR CUSTOMER SERVICE IS ANOTHER REASON WHY OUR CUSTOMERS HAVE CONTINUED TO COME BACK SINCE 2002. OUR CUSTOMER SERVICE REPRESENTATIVES ARE READY TO HELP WITH ORDERING PRODUCT, PRODUCT AND INTALL QUOTES, INSTALL LAYOUTS, AND MUCH MORE.

QUALITY ASSURANCE

OUR PRODUCT IS #1 IN OUR INDUSTRY FOR A REASON. OUR DETAILED QUALITY CONTROL ASSURES THAT YOU WILL RECEIVE YOUR PRODUCT FREE OF SCRATCHES, DENTS OR BLEMISHES.

SALES/CONSULTATION

OUR HIGHLY TRAINED STAFF IS HERE TO ASSIST YOU IN FINDING THE BEST PRODUCT TO FIT YOUR NEEDS WITHOUT OFFERING WHAT YOU DON'T.

DEALERS WELCOME

WITH OVER 500 DEALERS WORLDWIDE, CONTACT YOUR LOCAL DEALER TO PURCHASE YOUR DESIRED PRODUCT.

TABLE OF CONTENTS

16" OVERHEAD CABINETS	PG. 2
16" AND 24" WALL CABINETS	PG. 3
STORAGE/CLOSET CABINETS	PG. 4
BASE CABINETS	PG. 5
DELUXE BASE CABINETS	PG. 5
BASE CABINET FEATURES	PG .6
CORNER BASE CABINETS	PG. 7
TOOLBOX INSERT	PG. 8

SAMPLE CONFIGURATIONS	PG. 10
HANDLE FEATURES	PG. 11
DOOR FEATURES	PG. 11
EXTRUSION PROFILES	PG. 12
COSMETIC FEATURES	PG. 12
SHELF FEATURES	PG .13
MISC.	PG. 13-14

RB COMPONENTS, INC 11560-B SEABOARD CIRCLE . STANTON, CA 90680 PH: 714.893.1088 FX: 714.209.4017 WWW.RBCOMPONENTS.COM

00	DELUXE BASE CABINET 33X40X26	5237	WA
)1	DELUXE BASE CABINET 48X40X26	5238	WA
)2	DELUXE BASE CABINET 60X40X26	5239	WA
)3	DELUXE BASE CABINET 72X40X26	5240	WA
)4	DELUXE BASE CABINET 96X40X26	5241	WA
)5	BASE CABINET 33X40X26	5242	STO
)6	BASE CABINET 48X40X26	5243	STO
)7	BASE CABINET 60X40X26	5250	STO
8	BASE CABINET 72X40X26	5251	STO
9	BASE CABINET 96X40X26	5266	CO
0	DELUXE BASE CABINET 33X40X14	5267	CO
1	DELUXE BASE CABINET 48X40X14		INS
12	DELUXE BASE CABINET 60X40X14	5268	CO
13	DELUXE BASE CABINET 72X40X14	5269	CO
4	DELUXE BASE CABINET 96X40X14		INS
15	BASE CABINET 33X40X14	1300	TOF
6	BASE CABINET 48X40X14	1301	TOF
17	BASE CABINET 60X40X14	1302	TO
8	BASE CABINET 72X40X14	1303	TO
9	BASE CABINET 96X40X14	1304	TOF
25	OVERHEAD CABINET 33X16X14	1306	TO
26	OVERHEAD CABINET 48X16X14	1308	TOF
27	OVERHEAD CABINET 60X16X14	1310	TOF
28	OVERHEAD CABINET 72X16X14	1311	TOF
29	OVERHEAD CABINET 96X16X14	1312	TOF
30	WALL CABINET 24X16X14	1313	TO
31	WALL CABINET 33X16X14	1315	TO
32	WALL CABINET 48X16X14	5270	DEL
33	WALL CABINET 60X16X14	5271	DEL
34	WALL CABINET 72X16X14	5272	DEL
35	WALL CABINET 96X16X14	5273	DEL

PRICING INFORMATION:

520

520

520

520

520

520

520

520

520

520

52

52

52

52

52

52

52

52

52

52

522

522

522

522

522

523

523

523

523

523

523

WE STRIVE TO MAINTAIN CATALOG PRICING. HOWEVER, PRICES ARE SUBJECT TO CHANGE WITHOUT NOTICE. PLEASE VERIFY PRICES WITH YOUR SALESPERSON WHEN ORDERING.

5274 DELUXE BASE CABINET 96X40X20

SHIPPING AND HANDLING CHARGES:

5236 WALL CABINET 24X24X14

OUR STANDARD SHIPPING METHODS ARE UPS GROUND, FEDEX FREIGHT, OR USF FREIGHT WITHIN THE CONTINENTAL US. SHIPPING TO ALASKA, CANADA AND FOREIGN COUNTRIES IS SUBJECT TO ADDITIONAL CHARGES. ADDITIONAL SHIPPING METHODS ARE AVAILABLE AND ARE SUBJECT TO ADDITIONAL FEES. SHIPPING CHARGES WILL BE ASSESSED WITH YOUR ORDER CONFIRMATION.

RETURNED GOODS:

CUSTOMERS MAY RETURN PRODUCT FOR IN-STORE CREDIT WHEN THE FOLLOWING PROCEDURES ARE FOLLOWED: UNDER NO CIRCUMSTANCES WILL ANY PRODUCT OVER 30 DAYS OLD FROM INVOICE DATE BE ACCEPTED OR CONSIDERED FOR RETURN. YOU MUST INCLUDE A COPY OF THE ORIGINAL INVOICES AND A NOTE CONTAINING YOUR NAME, ADDRESS, PHONE NUMBER AND A BRIEF EXPLANATION FOR YOUR RETURN, RETURNS WITHOUT THIS INFORMATION WILL BE DELAYED. ALL RETURNS ARE FOR CREDIT ONLY. NO CASH/CHECK REFUNDS GIVEN. ALL RETURNED ITEMS MUST BE IN NEW CONDITION. ANY INSTALLED OR USED ITEMS WILL NOT BE ACCEPTED. YOU MAY TRY FOR FITTING PURPOSES ONLY. ALL ORDERS ARE SUBJECT TO A 20% RESTOCKING FEE.

DAMAGED MERCHANDISE:

INDICATE "DAMAGED" WHEN YOU SIGN FOR THE MATERIALS, KEEP THE SHIPPING CARTON AND HOLD THE PRODUCTS. NOTIFY US BY PHONE FOR RETURN INSTRUCTIONS. ANY DAMAGED GOODS OR SHORTAGES MUST BE REPORTED WITHIN 10 DAYS OF THE DATE OF INVOICE.

REFUSED SHIPMENTS:

A \$25.00 CHARGE FOR PROCESSING WILL BE ASSESSED. ALL FUTURE SHIPMENTS WILL BE MADE BY CREDIT CARD OR CERTIFIED CHECK.

SHORTAGES

RB MUST BE NOTIFIED WITHIN 3 DAYS AFTER RECEIVING SHIPMENT OF SHORTAGES TO THE ORDER. INSPECT ALL SHIPMENTS THOROUGHLY.

LIMITED WARRANTY:

RB WARRANTS THAT ALL OF OUR PRODUCTS ARE FREE FROM DEFECTS IN MATERIAL AND WORKMANSHIP. THERE ARE NO IMPLIED WARRANTIES OF MERCHANTABILITY OR FITNESS FOR A PARTICULAR PURPOSE. THERE ARE NO WARRANTIES WHICH EXTEND BEYOND THE DESCRIPTION ABOVE.

SALES TAX:

CALIFORNIA RESIDENTS WILL BE CHARGED PER THE CURRENT RATE DEMANDED BY THE STATE AND LOCAL AUTHORITIES

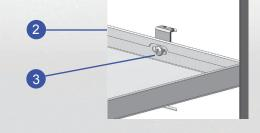
PART NUMBER INDEX

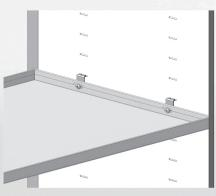
	WALL CABINET 33X24X14	1600	SHELF, 96X26 3D	
	WALL CABINET 48X24X14	1602	SHELF, 72X26 2D	
	WALL CABINET 60X24X14	1603	SHELF, 60X26 2D	
	WALL CABINET 72X24X14	1604	SHELF, 48X26 2D	
	WALL CABINET 96X24X14	1605	SHELF, 33X26 1D	
	STORAGE/CLOSET CABINET 24X75X26	1609	SHELF, 24X14 1D	
	STORAGE/CLOSET CABINET 48X75X26	1610	SHELF, 24X26 1D	
	STORAGE/CLOSET CABINET 24X75X14	1611	SHELF, 96X14 3D	
	STORAGE/CLOSET CABINET 48X75X14	1613	SHELF, 72X14 2D	
	CORNER BASE CABINET 72X40X26	1614	SHELF, 60X14 2D	
	CORNER BASE CABINET W/ TOOL BOX	1615	SHELF, 48X14 2D	
	INSERT 72X40X26	1616	SHELF, 33X14 2D	
	CORNER BASE CABINET 96X40X26	1617	SHELF, 96X26 3D (2)	
	CORNER BASE CABINET W/ TOOL BOX	1618	SHELF, 96X14 3D (2)	
	INSERT 96X40X26	930	26IN BASIC DIVIDER, 8.5IN	
	TOP PANEL 24X14, 1D	931	26IN BASIC DIVIDER, 5IN	
	TOP PANEL 24X26, 1D	932	26IN BASIC DIVIDER, 2IN	
	TOP PANEL 33X26, 1D	933	14IN BASIC DIVIDER, 8.5IN	
	TOP PANEL 48X14, 2D	934	14IN BASIC DIVIDER, 5IN	
	TOP PANEL 48X26, 2D	935	14IN BASIC DIVIDER, 2IN	
	TOP PANEL 60X26, 2D	5258	TOOL BOX INSERT 33,96X26X4-3", 2-6",1-10	
	TOP PANEL 72X26, 2D	5259	TOOL BOX INSERT 33,96X26X2-3",3-10"	
	TOP PANEL 96X26, 3D	5260	TOOL BOX INSERT 72X26X4-3",2-6",1-10"	
	TOP PANEL 96X14, 3D	5261	TOOL BOX INSERT 72X26X2-3",3-10"	
	TOP PANEL 72X14, 2D	5262	TOOL BOX INSERT 33,96X14X4-3", 2-6",1-10	
	TOP PANEL 60X14, 2D	5263	TOOL BOX INSERT 33,96X14X2-3",3-10"	
	TOP PANEL 33X14, 1D	5264	TOOL BOX INSERT 72X14X4-3",2-6",1-10"	
	DELUXE BASE CABINET 33X40X20	5265	TOOL BOX INSERT 72X14X2-3",3-10"	
DELUXE BASE CABINET 48X40X20				
1	DELUXE BASE CABINET 60X40X20			
	DELUXE BASE CABINET 72X40X20			

TERMS AND CONDITIONS

SHELF FEATURES

- 1. MANUFACTURED WITH .080 ALUMINUM 2. HEMMED EDGE FOR INCREASED STRENGTH
- 3. BOLT TOGETHER DESIGN FOR POSITIVE ATTACHMENT
- 4. 150-200 LB WEIGHT RATING PER SHELF 5. FOUR ADJUSTABLE LOCKING BRACKETS PER SHELF





ADJUSTABLE SHELF TOP VIEW



ADJUSTABLE SHELF LOCKING BRACKET

MISCELLANEOUS





96" DELUXE BASE CABINET WITH TOOLBOX INSERT AND CUSTOM WORKBENCH.



CUSTOM CABINET CONFIGURATION



CUSTOM SINK WITH MOUNTED VISE



96" OVERHEAD CABINET













CABINET ACCESSORIES



CATALOG DISPENSER





FLASHLIGHT HOLDER





-8B->

BOTTLE SHELF

GLOVE DISPENSER



PAPER TOWEL HOLDER



AIR TOOL HOLDER



CAN SHELF



TOOL ORGANIZER

13

16 OVERHEAD CABINETS



DELUXE COUNTER TOP CORNER CAP

DELUXE COUNTER TOP END CAP VIEW ONE

EXTRUSIONS PROFILES



HANDLE ASSEMBLY



DELUXE BASE CABINET TOP SUPPORT

COSMETIC FEATURES





LATCH



DELUXE BASE CABINET

BACK SPLASH

CENTER SUPPORT

CORNER CAP

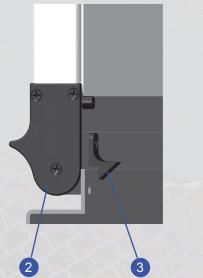


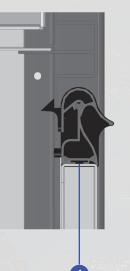
DELUXE COUNTER TOP END CAP VIEW TWO

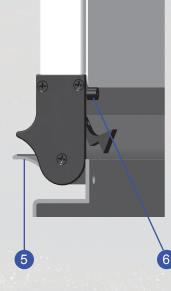
STANDARD BASE CABINET END CAP

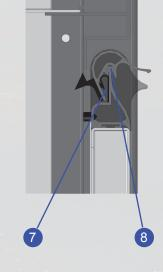
HANDLE FEATURES - PATENT PENDING DESIGN

- 1. SLEEK CONTOURED HANDLE DESIGN 2. HDPE PLASTIC END CAP FOR HANDLE AND SPRING CONTAINMENT
- 3. DUAL DELRIN LATCHES FOR POSITIVE LOCKING POWER 4. POSITIVE DOOR ATTACHMENT
- 5. 6063 ALLOY COMMERCIAL CLEAR ANODIZED 6. RUBBER BUMPER FOR VIBRATION DAMPENING
- 7. PRELOADED SPRING FOR CONSTANT PRESSURE AND POSITIVE LATCHING
- 8. SMOOTH ROTATION





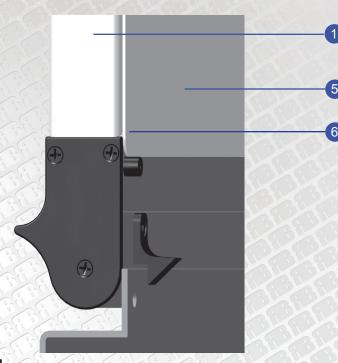




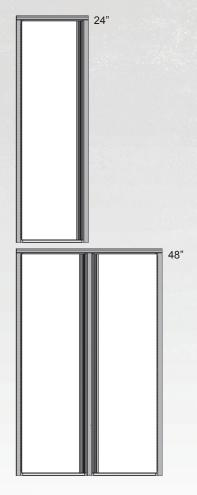


DOOR FEATURES

- 1. POWDER COATED DOOR FOR DURABILITY
- 2. RETURN FLANGES FOR INCREASED STRENGTH
- 3. MANUFACTURED W/ .060 OR .080 MATERIAL
- 4. FULL LENGTH PIANO HINGE FOR EASY OPENING AND CLOSING
- 5. .040 DOOR PANEL TO PREVENT DOOR FLEXING AND PROVIDE INCREASED STRENGTH
- 6. WHITE BAKED ENAMEL FINISH DOOR PANEL







STORAGE/CLOSET CABINETS

>> STORAGE/CLOSET CABINETS

STANDARD: SLEEK CONTOURED HANDLE DESIGN FOR EASY OPENING AND CLOSING TWO LOCKING ADJUSTABLE SHELVES PER DOOR FULL LENGTH PIANO HINGE ON DOOR OPEN FLOOR DESIGN TOP PANEL

OPTIONS: ADDITIONAL SHELVES, LEFT/RIGHT DOOR HINGE, UNIVERSAL HANGER

>> FDUR SIZES AVAILABLE: 24"WX75"HX14"D > ITEM NO. | 5250 24"WX75"HX26"D > ITEM NO. 5242 48"WX75"HX14"D > ITEM NO. 5251 48"WX75"HX26"D > ITEM NO. 5243

>> UNIVERSAL HANGER:

8" HANGER > ITEM NO. | 2426 17" HANGER > ITEM NO. | 2427

>> 85" WALL STORAGE CLOSETS NOW AVAILABLE! CALL FOR DETAILS.







>> 40" BASE CABINET

STANDARD: SLEEK CONTOURED HANDLE DESIGN FOR EASY OPENING AND CLOSING ONE LOCKING ADJUSTABLE SHELF PER DOOR FULL LENGTH PIANO HINGE OPEN FLOOR DESIGN .064 TOP PANEL

OPTIONS: ADDITIONAL SHELVES, LEFT/RIGHT DOOR HINGE, TOOLBOX INSERT FOR 33", 72", AND 96" BASE CABINETS.

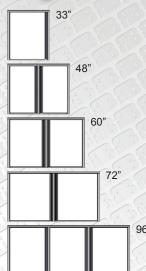
>> TEN SIZES AVAILABLE:

33"WX40"HX26"D > ITEM NO. | 5205 48"WX40"HX26"D > ITEM NO. | 5206 60"WX40"HX26"D > ITEM NO. | 5207 60"WX40"HX26"D > ITEM NO. | 5207 72"WX40"HX26"D > ITEM NO. | 5208 96"WX40"HX26"D > ITEM NO. | 5209 33"WX40"HX14"D > ITEM NO. | 5215 48"WX40"HX14"D > ITEM NO. | 5216 60"WX40"HX14"D > ITEM NO. | 5217 72"WX40"HX14"D > ITEM NO. | 5218 96"WX40"HX14"D > ITEM NO. | 5219









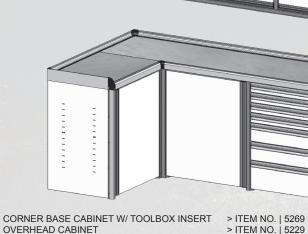
>> 40" DELUXE BASE CABINET:

STANDARD: STAINLESS STEEL COUNTERTOP WITH A 2/4" LAMINATE BACKING AND A 3 WALL SPLASH SLEEK CONTOURED HANDLE DESIGN FOR EASY OPENING AND CLOSING ONE LOCKING ADJUSTABLE SHELF PER DOOR FULL LENGTH PIANO HINGE ON DOOR **OPEN FLOOR DESIGN**

OPTIONS: ADDITIONAL SHELVES; LEFT/RIGHT DOOR HINGE; TOOLBOX INSERT FOR 33", 72", AND 96" BASE CABINETS

>>FIFTEEN SIZES AVAILABLE: 33"WX40"HX14"D > ITEM NO. | 5210 48"WX40"HX14"D > ITEM NO. | 5211 60"WX40"HX14"D > ITEM NO. | 5212 60"WX40"HX14"D > ITEM NO. | 5212 72"WX40"HX14"D > ITEM NO. | 5212 72"WX40"HX14"D > ITEM NO. | 5213 72"WX40"HX140"D > ITEM NO. | 5214 73"WX40"HX140"D > ITEM NO. | 5215 74"Y40" 96"WX40"HX14"D > ITEM NO. | 5214 96"WX40"HX26"D > ITEM NO. | 5204 96"WX40"HX20"D > ITEM NO. | 5274

>> 36" DELUXE BASE CABINETS NOW AVAILABLE! CALL FOR DETAILS.



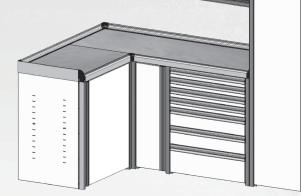
>> PACKAGE #11

>> PACKAGE #9

>> PACKAGE #7

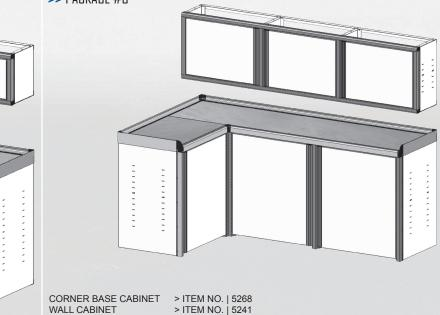
> ITEM NO. | 5229

DELUXE BASE CABINET > ITEM NO. | 5204 TOOLBOX INSTERT (3) > ITEM NO. | 5258 WALL CABINET > ITEM NO. | 5235



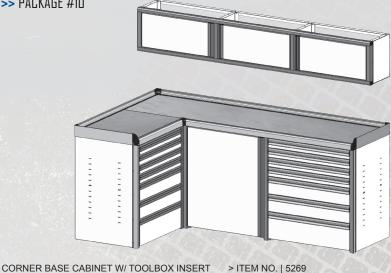
STORAGE-CLOSET CABINET CORNER BASE CABINET W/ TOOLBOX INSERT > ITEM NO. | 5242 > ITEM NO. | 5267 OVERHEAD CABINET > ITEM NO. | 5228

SAMPLE CONFIGURATIONS >> PACKAGE #8



> ITEM NO. | 5268 > ITEM NO. | 5241

>> PACKAGE #10



> ITEM NO. | 5259

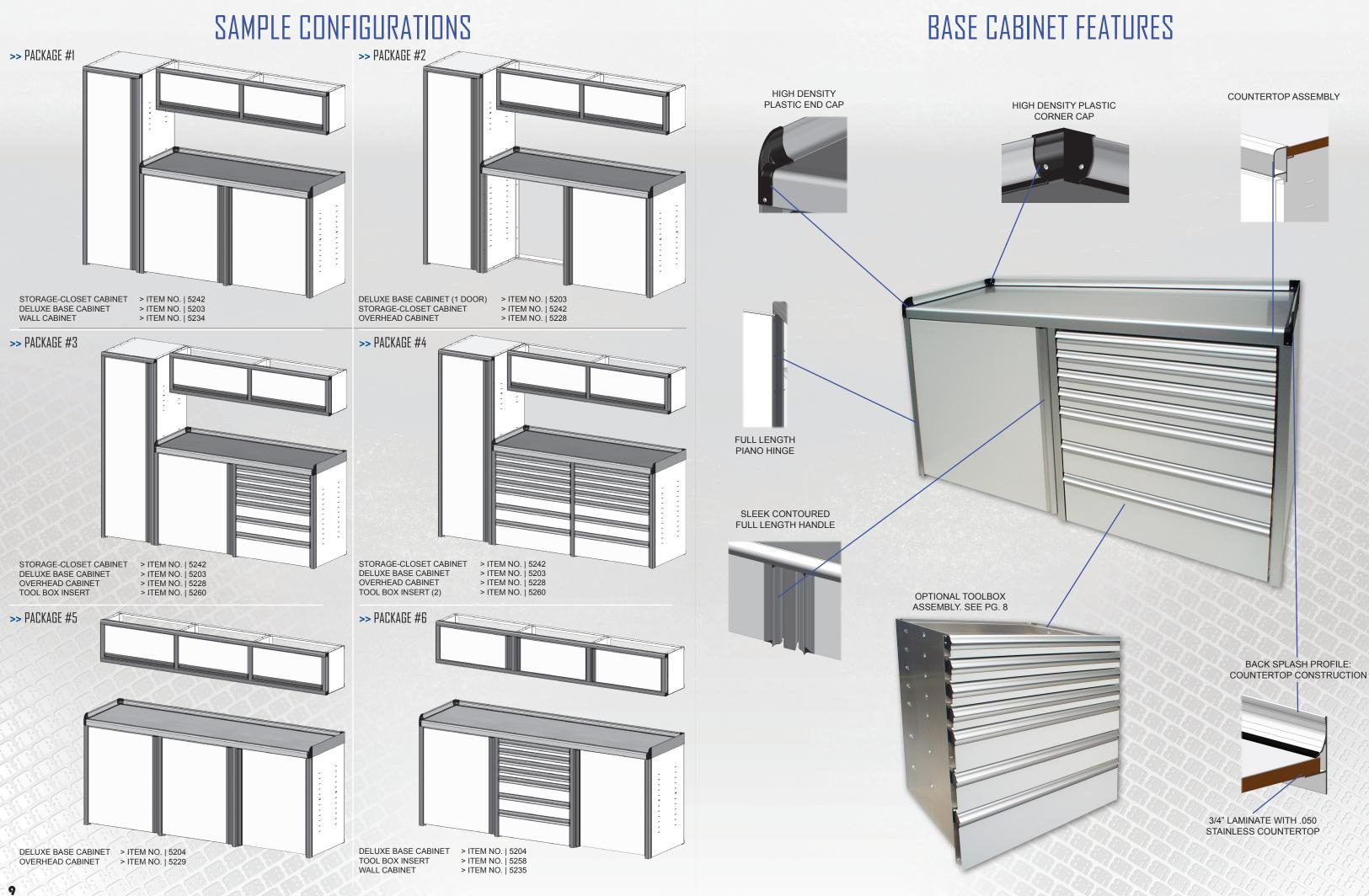
> ITEM NO. | 5235

>> PACKAGE #12


TOOL BOX INSERT

WALL CABINET





CORNER BASE CABINETS



TOOL BOX INSERTS



*PLEASE CONTACT YOUR SPEC ALLOY ASSOCIATE FOR DETAILS

8